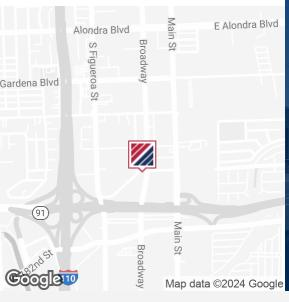


# 17203

### S. BROADWAY GARDENA | CA



### **FOR LEASE**

INDUSTRIAL PROPERTY









#### **PROPERTY HIGHLIGHTS**

- 11,416 SF on 22,134 SF of Land
- 750 SF Office Space
- 16' Clear Height
- Five (5) GL Doors

- Eighteen (18) Parking Spaces
- Broadway Frontage
- Immediate Access to (110) and (91) Freeways

#### FOR MORE INFORMATION PLEASE CONTACT:

#### **DUSTIN HULLINGER**

ASSOCIATE VICE PRESIDENT P: 949.341.4514 | M: 714.345.7882

dhullinger@daumcommercial.com CADRE #02078021

#### **BRIAN JORGE**

VICE PRESIDENT

P: 310.538.6702 | M: 401.741.0959

brian.jorge@daumcommercial.com CADRE #01947601

#### **JEFF JORGE**

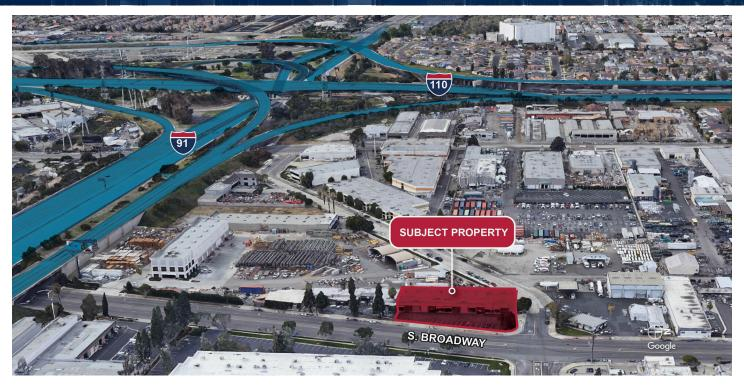
**VICE PRESIDENT** 

P: 310.538.6703 | M: 401.742.9122

jeff.jorge@daumcommercial.com CADRE #01947947

Although all information is furnished regarding for sale, rental or financing is from sources deemed reliable, such information has not been verified and no express representation is made nor is any to be implied as to the accuracy thereof, and it is submitted subject to errors, omissions, changes of price, rental or other conditions, prior sale, lease or financing, or withdrawal without notice.








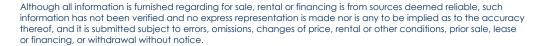
Although all information is furnished regarding for sale, rental or financing is from sources deemed reliable, such information has not been verified and no express representation is made nor is any to be implied as to the accuracy thereof, and it is submitted subject to errors, omissions, changes of price, rental or other conditions, prior sale, lease or financing, or withdrawal without notice.



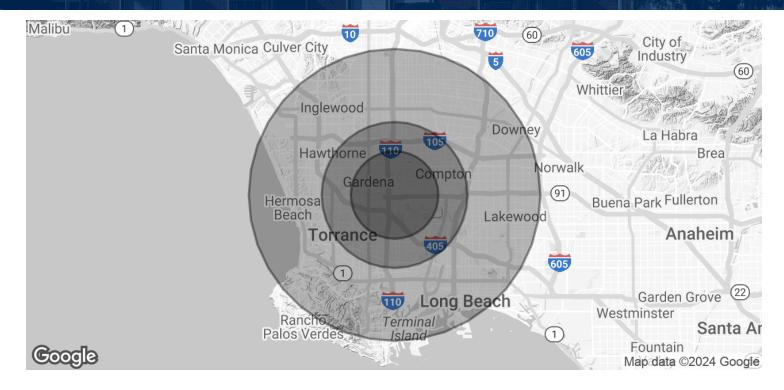
### 17203 S. BROADWAY GARDENA | CA

## FOR LEASE INDUSTRIAL PROPERTY









#### **DEMOGRAPHICS**

HOUSEHOLDS & INCOME	3 MILES	5 MILES	10 MILES
Total households	53,233	193,913	810,454
# of persons per HH	3.1	3.3	3.2
Average HH income	\$97,857	\$89,867	\$93,274
Average house value	\$605,539	\$571,182	\$654,406

<sup>\*</sup> Demographic data derived from 2020 ACS - US Census

#### TRAFFIC COUNT

COLLECTION STREET	CROSS STREET	TRAFFIC VOLUME	COUNT YEAR	DISTANCE FROM PROPERTY
Artesia Fwy	N Harbor Fwy W	198,023	2022	0.19 mi
S Figueroa St	W 172nd St N	13,147	2022	0.22 mi
S Broadway	W 168th St N	6,319	2022	0.23 mi

<sup>\*</sup> Traffic Count data derived from CoStar

