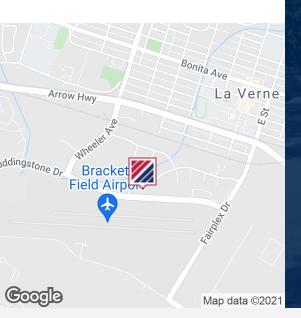


GREAT LOCATION | FREEWAY CLOSE

1736

WRIGHT AVE LA VERNE | CA



FOR LEASE

PART OF LARGER BUILDING









FOR MORE INFORMATION PLEASE CONTACT:

NOAH SAMARIN

EXECUTIVE VICE PRESIDENT | PRINCIPAL P: 909.912.0007

noah.samarin@daumcommercial.com CADRE #01755814 CASEY MUNGO
EXECUTIVE VICE PRESIDENT
P: 562.207.3301 | M: 562.260.9197
casey mungo@daumcommercial.co

casey.mungo@daumcommercial.com CADRE #01490279

Although all information is furnished regarding for sale, rental or financing is from sources deemed reliable, such information has not been verified and no express representation is made nor is any to be implied as to the accuracy thereof, and it is submitted subject to errors, omissions, changes of price, rental or other conditions, prior sale, lease or financing, or withdrawal without notice.

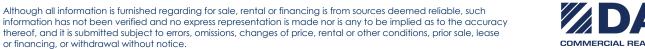




PROPERTY HIGHLIGHTS


- 10,000 20,000 SF Available in a Larger Building
- Office 2,000 to 4,000 SF with Grand Entry
- Conference Room Plus 10 Offices
- Great For Corporate Image
- Chain Link Division in Warehouse
- 22'-24' Clear Height
- 1 2 Docks Possible
- 1 Ground Level Door
- 30 Parking Spots







10,000-20,000 SF PART OF LARGER BUILDING














Although all information is furnished regarding for sale, rental or financing is from sources deemed reliable, such information has not been verified and no express representation is made nor is any to be implied as to the accuracy thereof, and it is submitted subject to errors, omissions, changes of price, rental or other conditions, prior sale, lease or financing, or withdrawal without notice.

