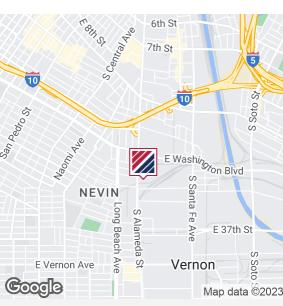


1834 E. 22ND ST. LOS ANGELES | CA



FOR LEASE



PROPERTY HIGHLIGHTS

- Well Located DTLA Area
- Ideal for a Multitude of Uses
- 4 Dock High Doors
- 1 Ground Level Door

- Zoning: M3-1
- Sprinklered
- Fenced / Paved Yard
- 4 Restrooms

FOR MORE INFORMATION PLEASE CONTACT:

JERRY SACKLER EXECUTIVE VICE PRESIDENT

P: 213.270.2267 | M: 310.721.5000 jerry.sackler@daumcommercial.com CADRE #01098039








FLOOR PLAN 18' x 12' 5' x 10' 18' x 12' OFFICES 65 103' O Ο 0 0 Ο 65, 47' 0 0 0 0 O ← 20' → 65

> *ALL MEASUREMENTS ARE APPROXIMATE AND ARE NOT TO SCALE. MEASUREMENTS ARE INTERIOR MEASUREMENTS, FLOOR PLAN DOES NOT SHOW ALL IMPROVEMENTS.



1834 E. 22ND ST. LOS ANGELES | CA

FOR LEASE





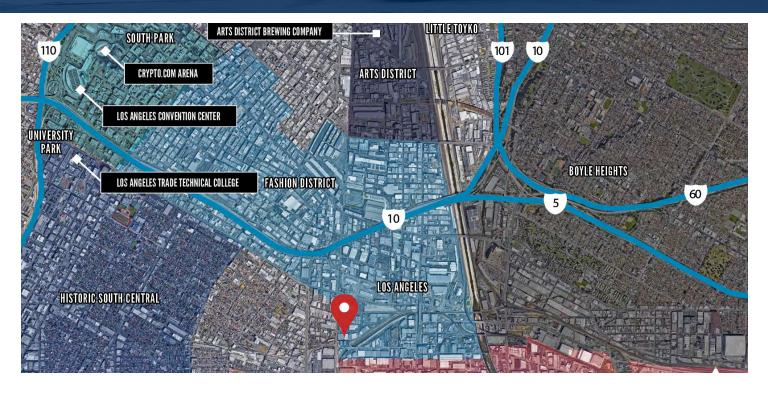






1834 E. 22ND ST. LOS ANGELES | CA

FOR LEASE



DEMOGRAPHICS

HOUSEHOLDS & INCOME	1 MILE	5 MILES	10 MILES
Total households	5,883	405,899	1,319,764
# of persons per HH	3.9	3.2	2.8
Average HH income	\$54,629	\$58,109	\$77,794
Average house value	\$429,332	\$392,583	\$551,844

* Demographic data derived from 2020 ACS - US Census

TRAFFIC COUNT

COLLECTION STREET	CROSS STREET	TRAFFIC VOLUME	COUNT YEAR	DISTANCE FROM PROPERTY
Alameda St	E 25th St N	6,344	2022	0.15 mi
E 24th St	E Long Beach Ave W	5,440	2022	0.19 mi
S Alameda St	E 22nd St N	12,953	2022	0.19 mi
E 20th St	McGarry St E	2,051	2022	0.22 mi

* Traffic count data derived from CoStar

