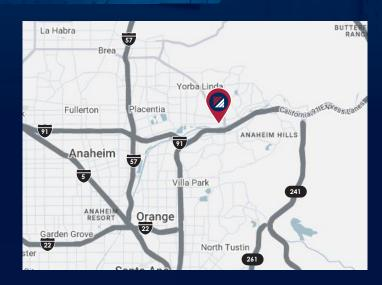


5455 E. LA PALMA AVE. | UNIT C-2 | ANAHEIM, CA

PROPERTY HIGHLIGHTS

- ±16,772 SF Available
- Warehouse (±13,917 SF)
- Office/Showroom (±2,805 SF)
- POL Multi-Tenant Warehouse
- 1 Dock High door
- 26' Clear Height
- Sprinkler: .33/3,000 SF (Verify)
- Power: 400 Amps 277/480 Volt 3-Phase (Verify)
- Available with 30 Days' Notice



FOR MORE INFORMATION, PLEASE CONTACT:

NOAH SAMARIN

EXECUTIVE VICE PRESIDENT | PRINCIPAL P: 909.912.0007 | M: 714.812.1289 noah.samarin@daumcommercial.com CADRE #01755814

TIM TANG

ASSOCIATE
P: 909.912.0019 | M: 949.648.1650
ttang@daumcommercial.com
CADRE # 02237441



5455 E. LA PALMA AVE. | UNIT C-2 | ANAHEIM, CA









FOR MORE INFORMATION, PLEASE CONTACT:

NOAH SAMARIN
EXECUTIVE VICE PRESIDENT | PRINCIPAL
P: 909.912.0007 | M: 714.812.1289
noah.samarin@daumcommercial.com CADRE #01755814

TIM TANG ASSOCIATE P: 909.912.0019 | M: 949.648.1650 ttang@daumcommercial.com CADRE # 02237441

PHOTOS



5455 E. LA PALMA AVE. | UNIT C-2 | ANAHEIM, CA









FOR MORE INFORMATION, PLEASE CONTACT:

NOAH SAMARIN

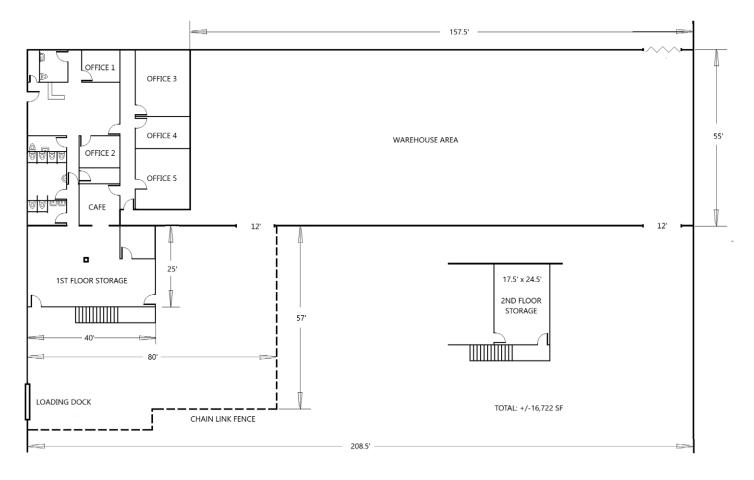
EXECUTIVE VICE PRESIDENT | PRINCIPAL P: 909.912.0007 | M: 714.812.1289 noah.samarin@daumcommercial.com CADRE #01755814

TIM TANG

ASSOCIATE P: 909.912.0019 | M: 949.648.1650 ttang@daumcommercial.com CADRE # 02237441 **PHOTOS**



5455 E. LA PALMA AVE. | UNIT C-2 | ANAHEIM, CA



Total Space: ±16,722 SF

Warehouse/Storage: ±13,917 SF

Office: ±2,805 SF

Loading Dock: 1

*NOT TO SCALE

FOR MORE INFORMATION, PLEASE CONTACT:


NOAH SAMARIN

EXECUTIVE VICE PRESIDENT | PRINCIPAL P: 909.912.0007 | M: 714.812.1289 noah.samarin@daumcommercial.com CADRE #01755814

TIM TANG ASSOCIATE P: 909.912.0019 | M: 949.648.1650 ttang@daumcommercial.com CADRE # 02237441



5455 E. LA PALMA AVE. | UNIT C-2 | ANAHEIM, CA





FOR MORE INFORMATION, PLEASE CONTACT:

NOAH SAMARIN

EXECUTIVE VICE PRESIDENT | PRINCIPAL P: 909.912.0007 | M: 714.812.1289 noah.samarin@daumcommercial.com CADRE #01755814

TIM TANG

ASSOCIATE P: 909.912.0019 | M: 949.648.1650 ttang@daumcommercial.com CADRE # 02237441 PHOTO & AERIAL



5455 E. LA PALMA AVE. | UNIT C-2 | ANAHEIM, CA







FOR MORE INFORMATION, PLEASE CONTACT:

NOAH SAMARIN

EXECUTIVE VICE PRESIDENT | PRINCIPAL P: 909.912.0007 | M: 714.812.1289 noah.samarin@daumcommercial.com CADRE #01755814

TIM TANG

ASSOCIATE P: 909.912.0019 | M: 949.648.1650 ttang@daumcommercial.com CADRE # 02237441

DRAYAGE MAP & PHOTOS

