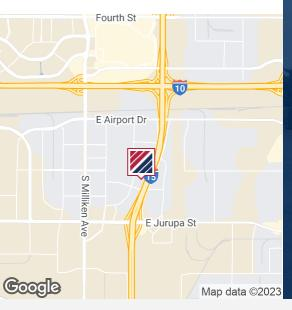


940

S. ROCHESTER AVE. UNIT A ONTARIO | CA



### **FOR LEASE**

**INDUSTRIAL PROPERTY** 









### **PROPERTY HIGHLIGHTS**

- Large Open Warehouse
- 2 Restrooms
- Corner Unit in the Larger Ontario Gateway Business Park
- 1 Ground Level Warehouse Door
- 200 Amps 277/480 Volt (Verify)
- Ample In-Common Parking
- I-15 Freeway Frontage
- Showroom / Flex Warehouse

FOR MORE INFORMATION PLEASE CONTACT:

### **NOAH SAMARIN**

EXECUTIVE VICE PRESIDENT | PRINCIPAL P: 909.912.0007 | M: 714.812.1289

noah.samarin@daumcommercial.com CADRE #01755814

### **CHRISTINA GURDZHYAN**

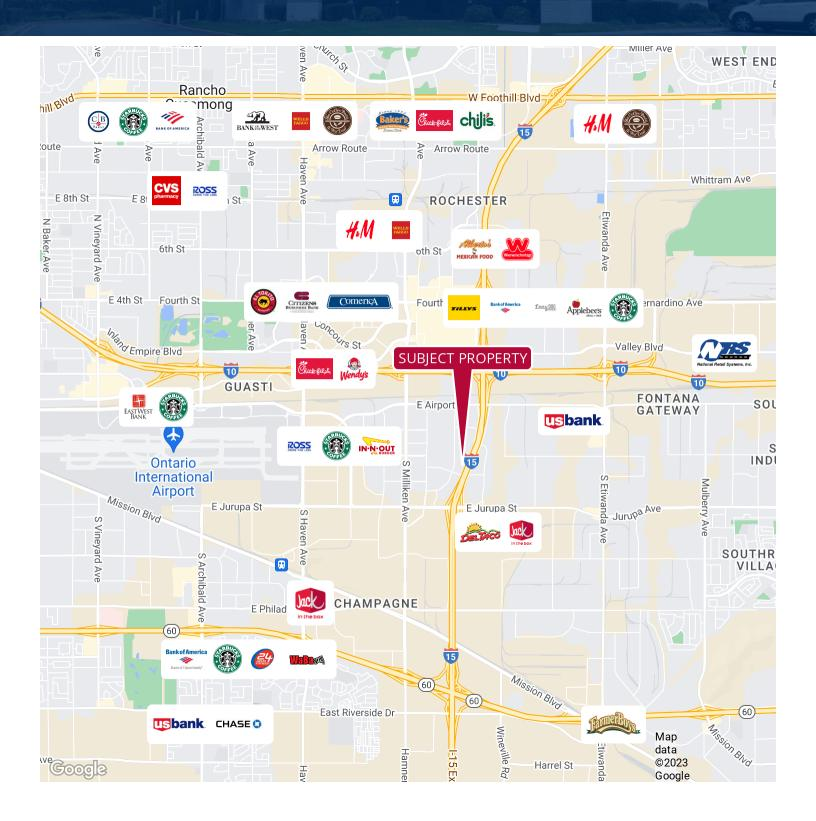
VICE PRESIDENT P: 909.980.1234

christina.gurdzhyan@daumcommercial.com CADRE #02071335





## FOR LEASE INDUSTRIAL PROPERTY







# FOR LEASE INDUSTRIAL PROPERTY











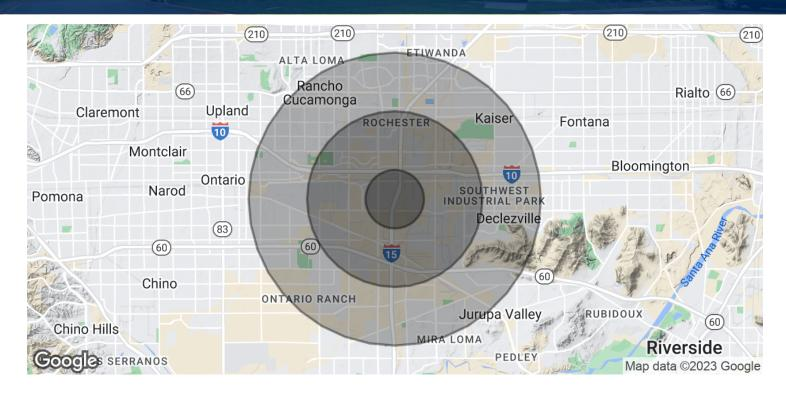












#### **DEMOGRAPHICS**

POPULATION	1 MILE	3 MILES	5 MILES
Total population	732	32,079	230,548
Median age	31.4	33.3	33.5
Median age (Male)	31.4	32.0	32.5
Median age (Female)	31.3	34.9	34.6

<sup>\*</sup> Demographic data derived from 2020 ACS - US Census

#### TRAFFIC COUNT

COLLECTION STREET	CROSS STREET	TRAFFIC VOLUME	COUNT YEAR	DISTANCE FROM PROPERTY
15	E Francis St W	224,740	2022	0.24 mi
I-15	Philadelphia Ave S	239,411	2022	0.29 mi
S Milliken Ave	E Francis St N	19,193	2022	0.30 mi
Philadelphia Ave	Rochester Ave E	9,498	2022	0.37 mi

<sup>\*</sup> Traffic count data derived from CoStar



