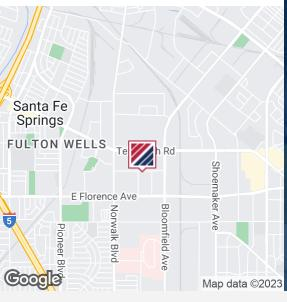


12410

CLARK STREET
SANTA FE SPRINGS | CA



FOR LEASE

INDUSTRIAL PROPERTY









PROPERTY HIGHLIGHTS

- Great Distribution Space
- 1 Ground Level Door
- 1 Shared Exterior Dock High Position
- Zoning: M2

- 22' Clearance
- 13 Parking Spaces
- 2 Restrooms
- Paved Yard

FOR MORE INFORMATION PLEASE CONTACT:

SEAN HOMSY

ASSOCIATE

P: 213.270.2237 | M: 714.475.9900

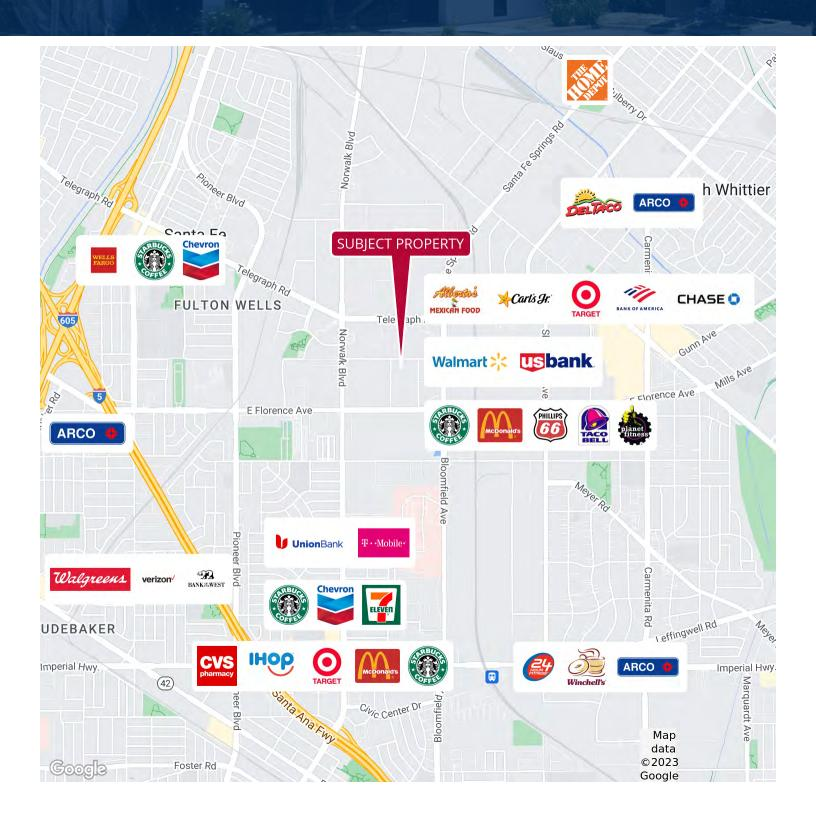
shomsy@daumcommercial.com

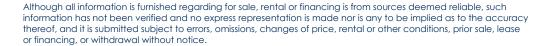
Although all information is furnished regarding for sale, rental or financing is from sources deemed reliable, such information has not been verified and no express representation is made nor is any to be implied as to the accuracy thereof, and it is submitted subject to errors, omissions, changes of price, rental or other conditions, prior sale, lease or financing, or withdrawal without notice.



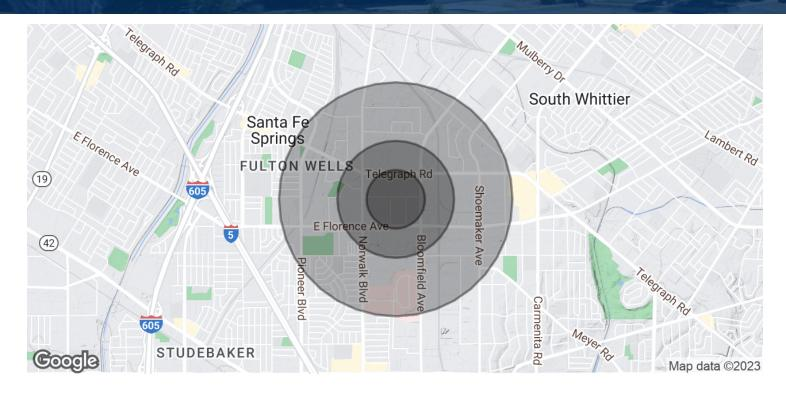
12410 CLARK STREET SANTA FE SPRINGS | CA

FOR LEASE INDUSTRIAL PROPERTY









DEMOGRAPHICS

HOUSEHOLDS & INCOME	0.25 MILES	0.5 MILES	1 MILE
Total households	216	648	3,017
# of persons per HH	2.5	2.7	3.4
Average HH income	\$70,202	\$71,860	\$87,159
Average house value	\$481,304	\$480,188	\$578,251

^{*} Demographic data derived from 2020 ACS - US Census

TRAFFIC COUNT

COLLECTION STREET	CROSS STREET	TRAFFIC VOLUME	COUNT YEAR	DISTANCE FROM PROPERTY
Clark St	Springdale Ave W	775	2022	0.03 mi
Forest St	Clark St N	698	2022	0.14 mi
Telegraph Rd	Springdale Ave W	29,221	2022	0.22 mi
Bloomfield Ave	Clark St N	16,496	2022	0.23 mi

^{*} Traffic Count data derived from CoStar

