

## FOR SUBLEASE INDUSTRIAL PROPERTY



### **PROPERTY HIGHLIGHTS**

- Sublease Rate: \$1.60 / SF Gross
- Sublease Term: Until 5/31/2026
- 1 Drive in Roll-Up Door
- 1 Dock High Door

- 24' Ceiling Clearance
- Secured Yard/Truck Court
- 600 Amps, 120/208 Volts (Verify)

#### FOR MORE INFORMATION PLEASE CONTACT:

Map data ©2023

### **KURT YACKO VICE PRESIDENT**

P: 562.692.7876 | M: 949.903.0496 kurt.yacko@daumcommercial.com CADRE #01989353


### **NOAH SAMARIN** EXECUTIVE VICE PRESIDENT | PRINCIPAL P: 909.912.0007 | M: 714.812.1289


noah.samarin@daumcommercial.com CADRE #01755814

Although all information is furnished regarding for sale, rental or financing is from sources deemed reliable, such information has not been verified and no express representation is made nor is any to be implied as to the accuracy thereof, and it is submitted subject to errors, omissions, changes of price, rental or other conditions, prior sale, lease or financing, or withdrawal without notice.



## FOR SUBLEASE INDUSTRIAL PROPERTY







Although all information is furnished regarding for sale, rental or financing is from sources deemed reliable, such information has not been verified and no express representation is made nor is any to be implied as to the accuracy thereof, and it is submitted subject to errors, omissions, changes of price, rental or other conditions, prior sale, lease or financing, or withdrawal without notice.



# FOR SUBLEASE

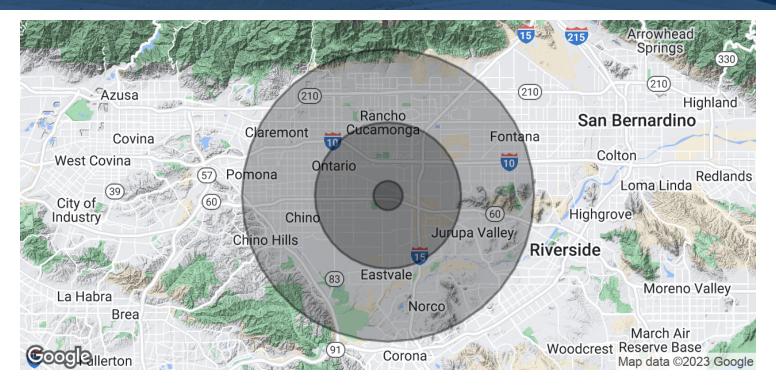


Although all information is furnished regarding for sale, rental or financing is from sources deemed reliable, such information has not been verified and no express representation is made nor is any to be implied as to the accuracy thereof, and it is submitted subject to errors, omissions, changes of price, rental or other conditions, prior sale, lease or financing, or withdrawal without notice.



## FOR SUBLEASE

INDUSTRIAL PROPERTY



#### DEMOGRAPHICS

POPULATION	1 MILE	5 MILES	10 MILES
Total population	26	1,464	35,520
Median age	38.4	41.7	35.5
Median age (Male)	39.9	38.5	34.1
Median age (Female)	36.1	42.6	36.2

\* Demographic data derived from 2020 ACS - US Census

#### TRAFFIC COUNT

COLLECTION STREET	CROSS STREET	TRAFFIC VOLUME
S Turner Ave	State 60 Hwy W S	505
Pomona Fwy	S Turner Ave E	231,731
E Philadelphia St	S Archibald Ave W	5,950
S Turner Ave	E Cedar St S	540
E Philadelphia St	S Excise Ave E	6,496

Although all information is furnished regarding for sale, rental or financing is from sources deemed reliable, such information has not been verified and no express representation is made nor is any to be implied as to the accuracy thereof, and it is submitted subject to errors, omissions, changes of price, rental or other conditions, prior sale, lease or financing, or withdrawal without notice.

